

Modeling Navigation of *Caenorhabditis elegans* on Thermal Gradients

TRUDY TAN, Mike Zhuang, Steve Mendoza, Shayan Niaki, Ashley Chen, Casey Monahen, Rebecca Huang, Mandi Yamada, Brandon Jarrold, Priyanka Ninan, Sonya Watson, Elizabeth Leon, and Katsushi Arisaka

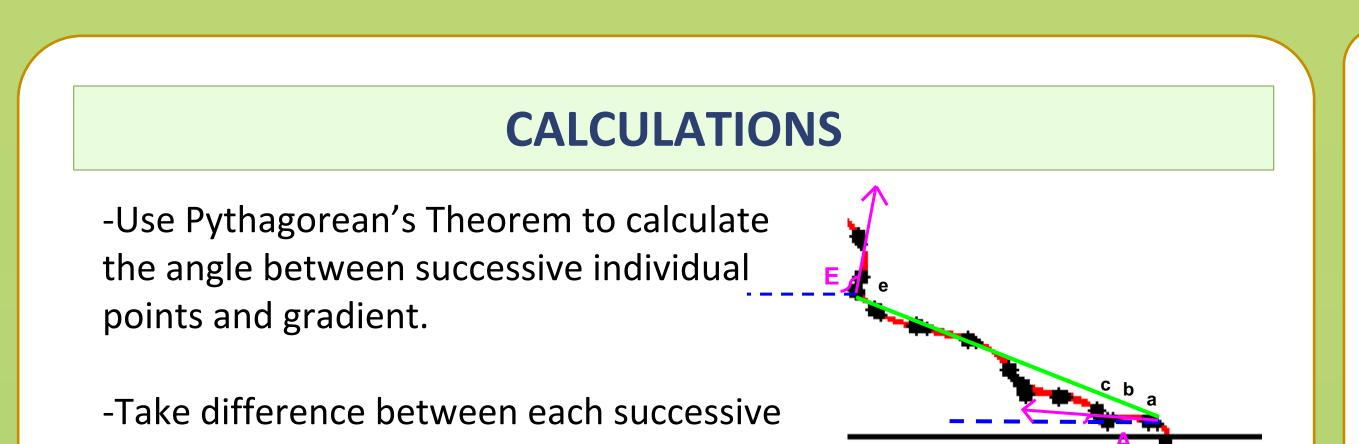
UCLA, *Elegant Mind Club* @ Department of Physics and Astronomy




http://www.elegantmind.org

INTRODUCTION

Due to their simplistic neuronal network, Caenorhabditis elegans sensitivity to temperature provides insight to navigational regulation between tracks and turns of organisms with a central neural network. Their navigation has been broken down in simplistic behavioral phenotypes.



UCLA Science Poster Day on May 24, 2016



- **Biased Random Walk-** Regulation of track length based on external conditions
- **Biased Reorientaition**-Improvement of trajectory to decrease the path length between the organism's position and it's goal.

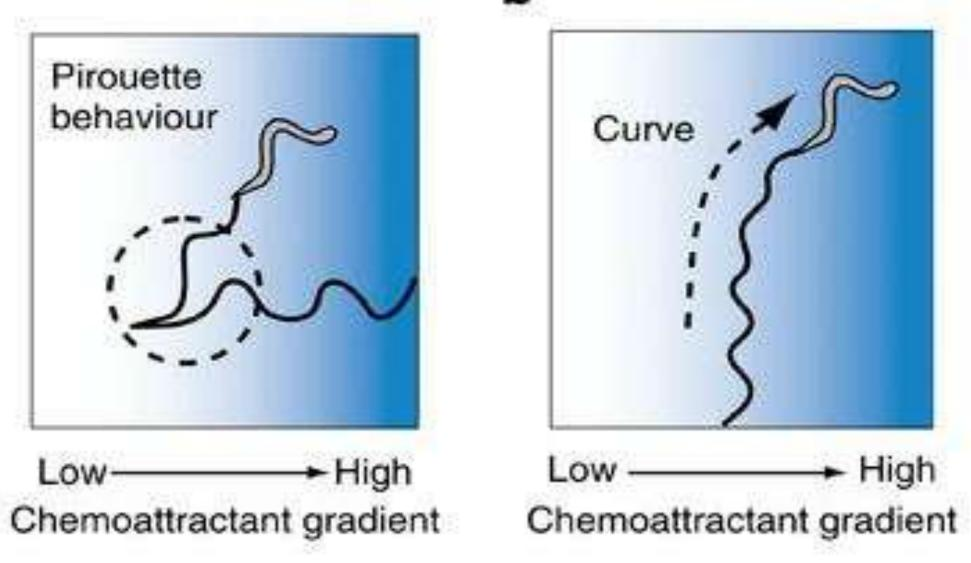
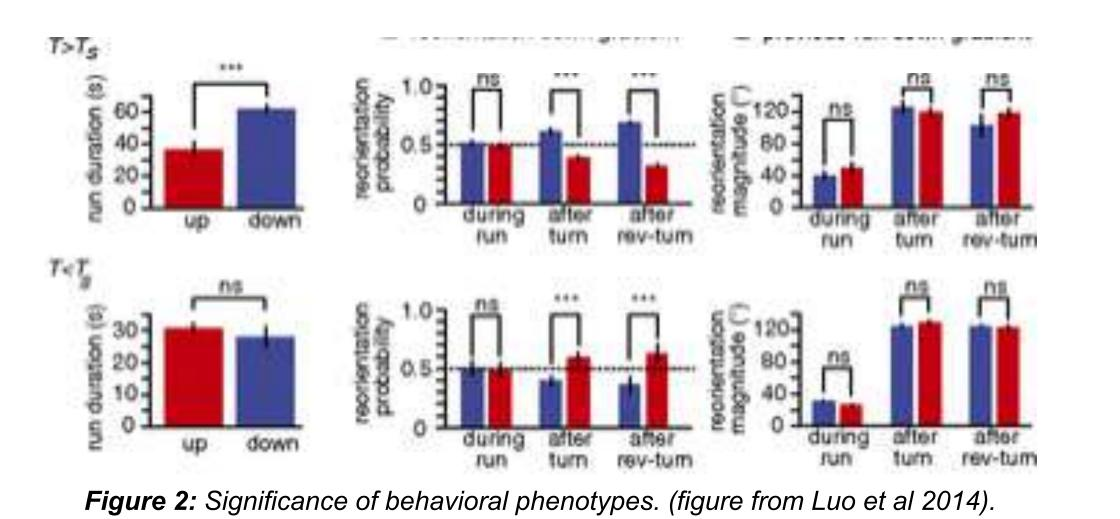


Figure 1: (figure from Yoshida et al 2012) a) Worm completing a pirouette 6) Worm curving and exhibiting steering

- High

Steering-Slight alterations in the worm's tracks **Pirouettes**-Sharp turns which terminates runs.



angle, and if different, consider a turning point.

-Find angle between successive turning points and the gradient. Calculate the length between the two.

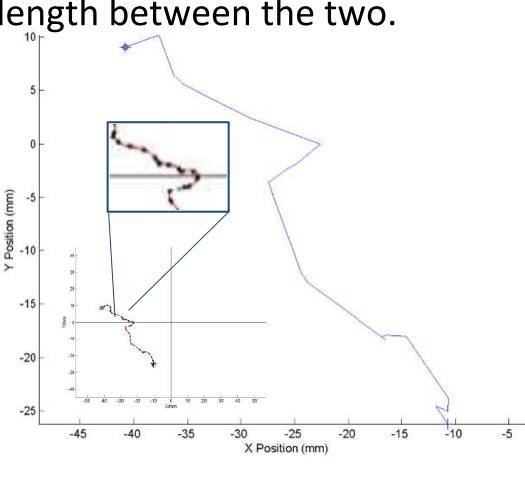



Figure 5: Example of edited track.



Bearing Angle = 0 Figure 4: Diagram of basic calculations.

Pirouette Angle: >75 Minimum Track Length: 3mm

Effects: -Cut out noise from path variation -Remove human bias and keep calculations consistent -Differentiate between steering and pirouettes. -Analyze multiple tracks quickly.



temp Worm turns on isotherm again

Figure 12: Worm completing 90 degree turns

CONCLUSIONS

Here we find worms exhibit negative thermotaxis in a more deterministic manner than positive thermotaxis. This is in accordance with the elegans' AFD which only activates above the worms set temperature. Negative thermotaxis is made of both biased random walk and biased reorientation. In contrast, positive thermotaxis is shown to exhibit biased random walk, but not biased reorientation.

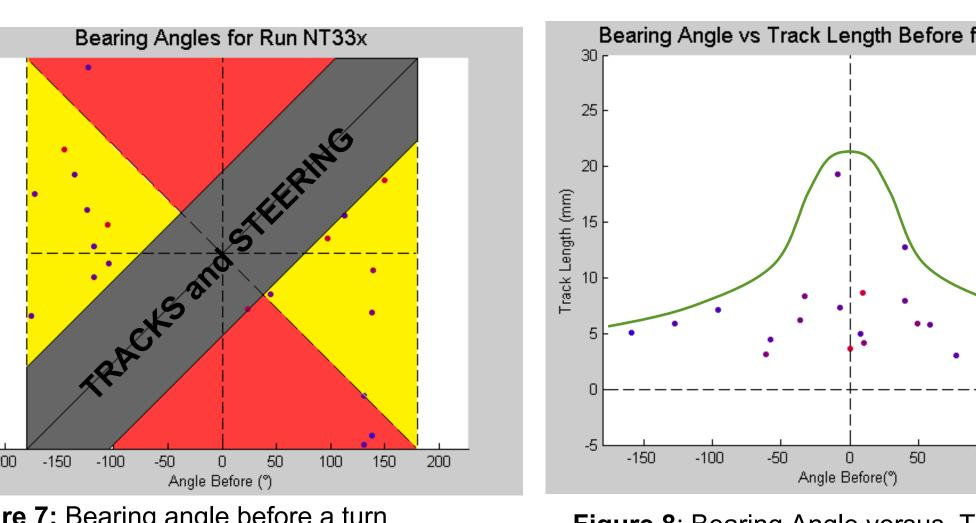
	Deterministic Steering	Random Walks		
	C. elegans isothermal tracking	C. elegans negative thermotaxis	Drosophila larva negative thermotaxis	E. coli chemotaxis
Overall trajectory	Long runs steered along isotherms, beginning and ending with abrupt turns	~straight runs punctuated at random by turns	~straight runs punctuated at random by turns	~straight runs punctuated at random by turns
Run speed	Unmodulated	Unbiased	Unbiased	Unbiased
Frequency of abrupt turns	Suppressed	Biased	Biased	Biased
Run orientation	Deterministic steering along isotherms	Unbiased	Biased	Unbiased
Direction of abrupt turns	Unbiased	Unbiased	Biased	Unbiased

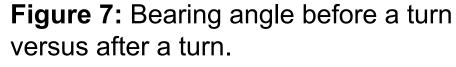
Previous studies have claimed C. elegans exhibit biased random walk and biased reorientation during negative thermotaxis, but not biased reorientation during positive thermotaxis. We had expected to see the same, but instead found the positive phenotypes were switched.



- We use N2 worms cultivated at 20 degrees Celsius. For negative thermotaxis, we feed the worms for 2 hours with OP50 at 17 degrees. We place them on a thermal gradient, and record them for 30 minutes.
- Gradient: Our gradient is created with an aluminum plate cooled and heated by Peltier plates.

- Significant improvements in bearing angle after pirouettes
- Normal distribution of increasing track length when oriented towards a preferred direction.





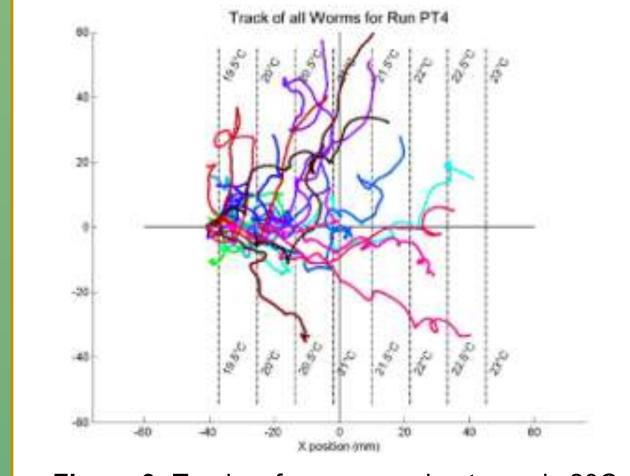


Figure 6: Tracks of worms moving towards 18C.

Run NT33x	Bearing Angle vs Track Length Before for Run NT33
EERING	30 25 20 10 15 5 5 6 6 7 5 7 7 7 7 7 7 7 7 7 7 7 7 7
50 100 150 200 (ງ	-9 -150 -100 -50 0 50 100 150 Angle Before(°)
fore o turn	

Figure 8: Bearing Angle versus Track Length.

Positive Thermotaxis:

• Normal distribution of

pirouettes

direction.

- Worms to hot temperature
- No significant improvements in bearing angle after

increasing track length when

oriented towards a preferred

Table 12: Comparisons between navigational behavior of C. elegans, Drosophila, and E. coli (figure from Garrity et al 2010).

These conclusions are not consistent with the bidirectional paper published in 2013, and may be due to the difference in testing methodology. We use a computer algorithm to try and mitigate as much human error as possible. However, our data is consistent with the idea behind the paper that compares navigation of Drosophila, E. coli, and C. elegans. This paper shows organisms without a brain such as E.coli can exhibit biased random walk and not biased random reorientation. However more complex organisms like Drosophila can exhibit both.

REFERENCES

Garrity, P. A., M. B. Goodman, A. D. Samuel, and P. Sengupta. "Running Hot and Cold: Behavioral Strategies, Neural Circuits, and the Molecular




Figure 3: Setup for thermotaxis experiments on a linear gradient.

Data Analysis: With custom MATLAB software track their trajectories and other parameters, such as track length and track angle, and plot the information.

Figure 9: Tracks of worms moving towards 20C.

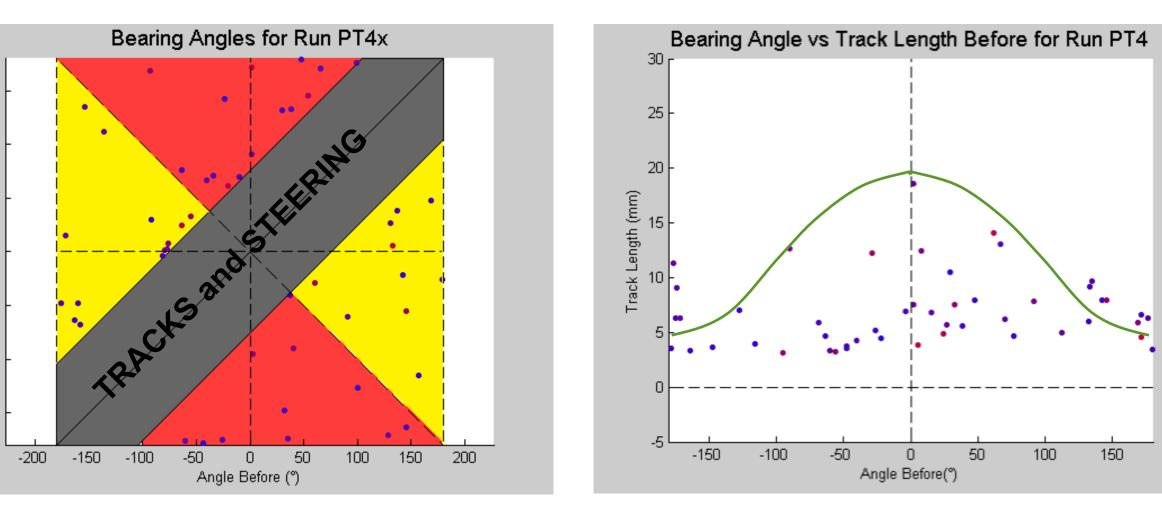


Figure 11: Bearing Angle versus Track Length. Figure 10: Bearing angle before a turn versus after a turn.

Machinery for Thermotaxis in C. Elegans and Drosophila." Genes & Development 24.21 (2010): 2365-382. Web.a

- Luo, L., N. Cook, V. Venkatachalam, L. A. Martinez-Velazquez, X. Zhang, A. C. Calvo, J. Hawk, B. L. Macinnis, M. Frank, J. H. R. Ng, M. Klein, M. Gershow, M. Hammarlund, M. B. Goodman, D. A. Colon-Ramos, Y. Zhang, and A. D. T. Samuel. "Bidirectional Thermotaxis in Caenorhabditis Elegans Is Mediated by Distinct Sensorimotor Strategies Driven by the AFD Thermosensory Neurons." Proceedings of the National Academy of Sciences 111.7 (2014): 2776-781. Web.
- Yoshida, Kazushi, Takaaki Hirotsu, Takanobu Tagawa, Shigekazu Oda, Tokumitsu Wakabayashi, Yuichi lino, and Takeshi Ishihara. "Odour Concentration-dependent Olfactory Preference Change in C. Elegans." Nature Communications Nat Comms 3 (2012): 739. Web.

ACKNOWLEDGEMENTS

Special thanks to the NSF IDBR program, Hallem's lab at UCLA, Bolzevic lab at UCLA, the CNSI ALMS program, and the UCLA Dean's office.